



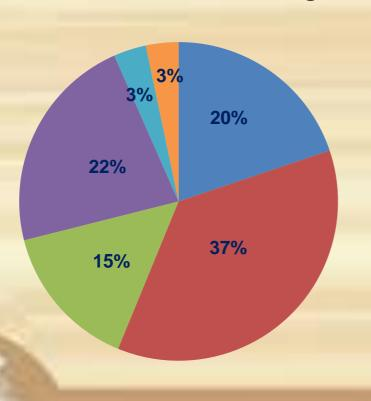
PAWAR PUBLIC SCHOOL, CHANDIVALI **ICSE 2022 EXAMINATION** OUR EIGHTH BATCH (2021-2022) MAKES US PROUD WITH CENT PERCENT RESULT **AND** SCHOOL AVERAGE OF 87.51 %

TOTAL NUMBER OF PUPILS - 122

Category	No. of Pupils	%
Above 95%	24	20
90% TO 95%	44	36
85% TO 89%	18	15
75% TO 84%	27	22
70% to 74%	4	3
60% to 70%	4	3
Less than 60%	1	1

PERCENTAGE ANALYSIS



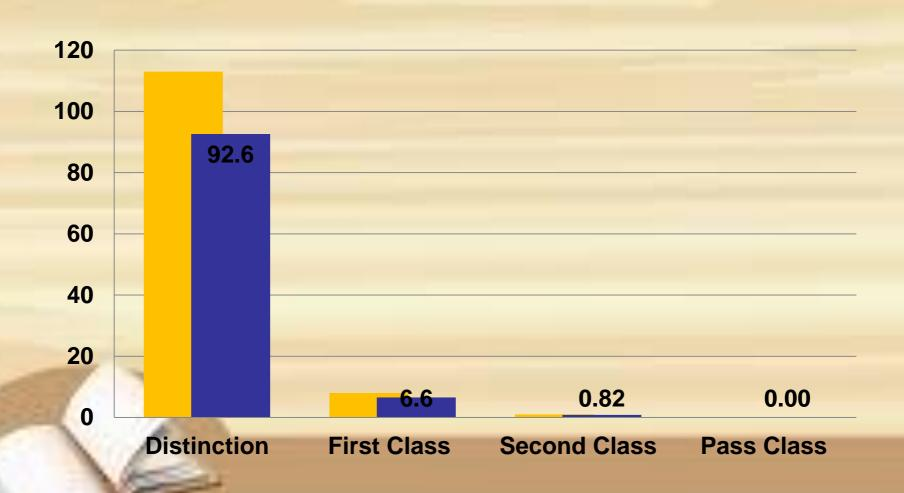


- Above 95%
- 90% to 95%
- 85%to 89%
- 75% to 84%
- 70% to 74%
- 60% to 70 %

OVERALL PERFORMANCE

Category	No. of Pupils	%
DISTINCTION	113	92.60
FIRST CLASS	8	6.60
SECOND CLASS	1	0.82

OVERALL PERFORMANCE









,	RANK	NAME OF THE PUPIL	PERCENTAGE SCORED		
	1	SHRIYA MILIND GURJAR	99.17		
	2	ARYAN RAVINDRA PATIL	99		
	2	MILEE SINGH	98.50		
	3	OJAS JITENDRA PEDNEKAR	98.50		
-	4	RAJ DAKSHIT	98.33		
	5	HARSHITA DINESH SWARGIYA	98.17		

ENGLISH - 99/100

MILEE SINGH HITALI JIGNESH JARIWALA



HINDI 98/100

SHRUTI HARIDAS PRABHU NIRMEET RAJESH UDESHI ARYAN RAVINDRA PATIL NISHI PANDE

MARATHI – 99/100

SHRIYA MILIND GURJAR SAMIYA MANDAR SHINDE AADYA SHRIKRISHNA PARAB KAUSTUBH SHAILENDRA SALUNKHE



HISTORY & CIVICS AND GEOGRAPHY - 100/100

MANJUSHREE GANDHAM
MILEE SINGH
SHRIYA MILIND GURJAR
HITALI JIGNESH JARIWALA
RAJ DAKSHIT
SHRINIVAS SATYAJIT PATIL
AADYA SHRIKRISHNA PARAB

a siniation

MATHEMATICS – 100/100

RHYM MERCY ALPHONSO
AMAN NIRMAL KHAKRE
NIRMEET RAJESH UDESHI
HITALI JIGNESH JARIWALA
ADITI SANJAY GUPTA
ARYAN RAVINDRA PATIL



COMMERCIAL STUDIES – 100/100

RHYM MERCY ALPHONSO
YASHA YOGESH MISHRA
SHRUTI HARIDAS PRABHU
PRISHA PREM LALWANI
SAKSHAM SACHIN LOHADE



SCIENCE – 100/100

RAJ DAKSHIT ARYAN RAVINDRA PATIL

EVS - 95/100

YASHA YOGESH MISHRA



COMPUTER APPLICATIONS - 100/100

MILEE SINGH
SHRIYA MILIND GURJAR
OJAS JITENDRA PEDNEKAR

ART 99/100

SAMRIDDHI BHATIA ANOKHEE TAMMANA



PHYSICAL EDUCATION – 100/100

SAKSHAM SACHIN LOHADE

COOKERY 93/100

NISREEN

INDIAN DANCE 95/100

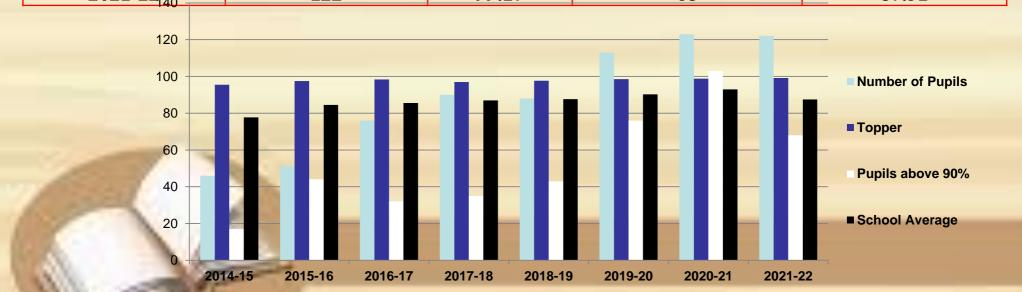
SAMIYA MANDAR SHINDE

COMMERCIAL APPLICATIONS 96/100
ANISH KUMAR BIRADAR



Year Wise Progress

	Academic Year	Number of Pupils	Topper	Pupils above 90%	School Average
	2014-15	46	95.5	17	77.72
	2015-16	51	97.5	44	84.50
	2016-17	76	98.33	32	85.55
	2017-18	90	97	35	86.98
L	2018-19	88	97.67	43	87.64
	2019-20	113	98.50	76	90.24
	2020-21	123	98.83	103	92.95
	2021-22,40	122	99.17	68	87.51



Subject Wise Progress

Highest Marks Scored								
Subject	2014-15	2015-16	2016-17	2017-18	2018-19	2019-20	2020-201	2021-22
English	94	98	96	93	97	95	98	99
Hindi	96	97	97	99	99	100	99	98
Marathi	96	96	99	99	99	99	99	99
HCG	96	97	100	100	100	100	100	100
Mathematics	100	99	99	100	98	100	99	100
Commercial Stud.	NOT OFFERED	86	70	90	96	99	100	100
Science	97	98	99	100	99	99	97	100
EVS	83	92	92	91	97	98	97	95
EVS (Extra Sub)	86	NOT OFFERED	NOT OFFERED	NOT OFFERED	NOT OFFERED	NOT OFFERED	NOT OFFERED	NOT OFFERED
Computer Appln.	100	100	100	99	100	100	100	100
Art	95	97	98	97	95	98	98	99
PE	97	100	99	100	99	100	100	100
TDA	98	96	100	98	NOT OFFERED	NOT OFFERED	NOT OFFERED	NOT OFFERED
IDA	NOT OFFERED	NOT OFFERED	NOT OFFERED	92	NOT OFFERED	NOT OFFERED	99	95
COOKERY	NOT OFFERED	NOT OFFERED	NOT OFFERED	NOT OFFERED	98	100	100	93
Commercial Appln.	NOT OFFERED	NOT OFFERED	NOT OFFERED	NOT OFFERED	NOT OFFERED	NOT OFFERED	NOT OFFERED	96